

Strategic Review of Retail Banking Business Models – Final Report

January 2022

Contents

1	Executive summary	3
2	Key findings	5
3	Abbreviations used in this paper	26



Moving around this document

Use your browser's bookmarks and tools to navigate.

To **search** on a PC use Ctrl+F or Command+F on MACs.

Sign up for our news and publications alerts

See all our latest press releases, consultations and speeches.



1 Executive summary

Why we have undertaken this work

digitalisation and technological change, ring-fencing, changing consumer expectations, and the need to reduce costs. The pandemic has accelerated the move to digital channels, had profound effects on consumers and business finances and has increased financial pressures on banks. We have sought to understand the impact of these changes, and some potential significant future changes, on competition and consumer outcomes including for Small and Medium-sized Enterprises (SMEs), as part of our role to promote competition in consumers' interests.

Our approach

- Our analysis updates our previous Strategic Review publication in 2018, allowing us to explore developments since 2015. It uses business model analysis based on detailed financial information, data and documents from many deposit-taking institutions. This includes the largest banks and building societies and a selection of smaller banks and specialist firms. This helps us understand how firms currently make money, as well as the strategic factors they consider when making decisions, such as which products to offer, their price, which channels to use and which customer segments to serve. Our report and its supporting annexes explore changes in retail bank profitability and the drivers of those changes. We also provide a detailed analysis of different products within the retail banking business model, namely Personal Current Accounts (PCAs), Mortgages, Consumer Credit and SME products.
- 1.3 We have looked separately at the big 4 banks (LBG, Barclays, HSBC and NatWest), scale challengers (Santander, Nationwide, Virgin Money UK, and TSB), mid-tier firms (Co-op, Metro, Tesco and Sainsbury's), digital challengers (Starling and Monzo) and non- PCA-providers (Specialist lenders such as Aldermore, Shawbrook and Close Brothers) and traditional building societies. Although firms provide varying ranges of products and services within these cohorts, we have based our groupings on similarities in size and product offerings, and applied them consistently across our report.
- 1.4 We have complemented this with a detailed analysis of the data we hold or have acquired on consumers and SMEs and their behaviour. This includes data from our Financial Lives Survey (FLS), Ipsos MORI, Savanta and other sources to provide a holistic view of the market.
- Our analysis uses the most recent data available, which includes forecast data for 2021, updated where possible with information on mid-year outcomes for 2021. Conditions in 2020 and 2021 have, as an under-statement, been highly atypical. This has driven and continues to drive significant change in the retail banking landscape, much of which has yet to play out. Wherever possible in our analysis, we have sought to distinguish what we see as longer-term developments from shorter-term changes

resulting from the uncertainty caused by the Covid-19 pandemic. The full impacts will take time to be fully understood. We will therefore continue to monitor developments and use our full array of regulatory tools to ensure the markets work as well as possible, generating good outcomes and fair treatment of consumers.

Summary of Our Key findings

Finding	Summary
Large banks are in a strong position but face increasing competition, in particular for Personal Current Accounts (PCAs)	There are signs that some of the historic advantages of large banks may be starting to weaken through innovation and digitisation and changing consumer behaviour. The gap in profitability between large banks and smaller challengers has reduced in recent years, driven by competition in mortgage prices, innovations in banking services and reduced ability to lower fundings costs, with rates on customer deposits already very low.
Low levels of consumer engagement have historically contributed to high barriers to entry and expansion	Building market share has been an expensive and slow process for traditional challengers, often involving switching incentives or relatively high interest on balances. Despite this, traditional challengers have provided additional choice and value for those consumers that have opened accounts with these challengers.
In contrast, digital challengers have rapidly gained share in the PCA and Business Current Account (BCA) markets	Collectively, digital challengers now have around 8% market share for PCAs. They have attracted customers in part by offering innovative mobile apps which make the experience of banking easier and more convenient and to help consumers manage their money. Relative to the major banks, a smaller proportion of the digital challengers' PCAs are main accounts. This results in lower balances, lower volumes of transactions, and lower overdraft usage. These lead to lower funding benefits and less scope to generate fee income.
Competition in the mortgage market has intensified, which has caused yields to come down	In a market with high demand, and following ring-fencing, competition has intensified leading to falling yields across the mortgage book. Increased broker usage has led to lower levels of standard variable rate mortgages, further reducing yields. Smaller banks and building societies have struggled to compete with larger firms in the low-risk lending segment. Some have exited altogether; others have sought yields in other segments, including higher risk areas of the market.
Yields on consumer credit have also fallen, particularly on unarranged overdrafts	Our overdraft remedy came into force in April 2020 and caused a significant decline in unarranged overdraft yields. The pandemic has dampened demand for consumer credit overall as spending fell. We intervened to protect consumers with temporary support measures such as the payment deferral guidance.
Large banks did proportionately more micro-business lending under the government schemes than most other banks	Previous trends of reduced lending by major banks to SMEs reversed during the pandemic. But some smaller banks were able grow their share of SME accounts and lending during the pandemic.
Increased competition and innovation have improved outcomes for many consumers and some small businesses	Larger banks have adopted digital innovation in PCA banking – led by digital challengers – and this has improved service quality for many consumers.

Key findings 2

- 2.1 Banks are transforming their businesses. The pandemic has accelerated these changes. Some developments are likely temporary, as the sector responds to the challenges of the pandemic. But we believe many reflect longer term changes in how competition works in retail banking. We have undertaken this work as part of our role to promote competition in the interests of consumers.
- 2.2 Our Strategic Review of Retail Banking in 2018 highlighted a number of areas for us to investigate further. Based on our analysis, we made substantial changes to the way in which consumers pay for higher-cost credit, particularly for unarranged overdrafts. We have looked at the ways firms earn revenue from payments, in collaboration with the Payment Systems Regulator (PSR), and continued to monitor changes in retail banking business models. We also explored further the prices microbusinesses pay for business banking services. This forms part of our overall findings in this report.
- 2.3 This report summarises the results of our analysis of the state of competition in the retail banking markets, updating our previous Strategic Review publication in 2018. It is based on data, documents, and meetings with numerous deposit-taking institutions. This includes the largest banks and building societies and a selection of smaller banks and specialist firms, together with a selection of consumer research. Our aim is to provide an evidence-base through which to consider implications for our approach to regulating this sector, and to contribute to wider debates on regulatory policy.

Large banks have a strong position but face increasing competition in many markets

2.4 A number of competition reviews, most recently the Competition and Markets Authority's (CMA) market investigation into retail banking and our previous Strategic Review of Retail Banking, concluded that the largest banks benefit from incumbency advantages and that challenger banks have struggled to compete head-to-head with them. These advantages include a large and stable customer base built up over several generations, brand familiarity, large branch networks and aspects of the regulatory framework that have tended to act in favour of incumbents (refer to Annex 1 for further information on the impact of the regulatory framework). Combined, these advantages present significant barriers to entry and expansion for challengers and have enabled the largest banks to retain high market shares and generate high returns on capital. Levels of innovation and choice have historically been low. Regulators have taken action to improve competition in the market, including to lower regulatory barriers to entry.

2.5 There are signs that some of these historic advantages may be starting to weaken. Several factors have contributed to this. Changing consumer behaviour and the acceleration of digitalisation over the last few years have opened up the possibility of branchless banking and reduced the importance of the large branch networks of the Big 4 in attracting and retaining customers. Technological development, supported by the lowering of regulatory barriers to entry, has supported the entry of digital-only banks with innovative, user-friendly banking apps. As a result, the established banks, including Big 4 and scale challengers, have slowly lost market share in personal current accounts (PCA). The pandemic accelerated similar changes in micro-business accounts (BCA), as shown in the charts below.

68% 67% 65% 64% 70% 60% 50% 40% 26% 26% _{25% 24%} 30% 20% 10% 4% 4% 4% 0% Big 4 Digital Challengers Mid-tier Banks Scale Challengers ■ 2018 - Account Numbers ■ 2019 - Account Numbers ■ 2020 - Account Numbers ■ 2021* - Account Numbers

Figure 2.1 - Share of personal current accounts by account numbers

Source: FCA Analysis, sample includes big 4 banks, 3 scale challengers, 2 mid-tier banks and 2 digital challengers are supported by the sample of th

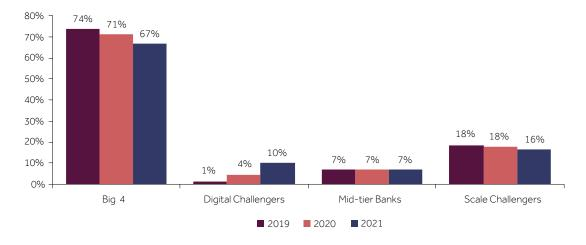


Figure 2.2 - Share of micro-business current accounts by account numbers

 $Source: FCA\ Analysis.\ Micro-businesses\ for\ the\ purposes\ of\ our\ analysis\ are\ SMEs\ with\ turnover\ of\ <£2m\ per\ year.$ $Sample\ includes\ big\ 4\ banks,\ 3\ scale\ challengers,\ 2\ mid\ -tier\ banks\ and\ 2\ digital\ challengers.$

As seen in Figure 2.3, many more PCA customers now have more than 1 bank account than in the past, enabling them to try out new products and services without having to switch accounts. As an indication of this trend, our data indicates that over the last four years, the number of PCAs has increased by 15%, from 87 million to over 100 million. This means that, on average, each adult in the UK now has approximately 1.9 current accounts. We believe that this is a positive development for competition as it allows consumers to try out different products and build trust in other brands.

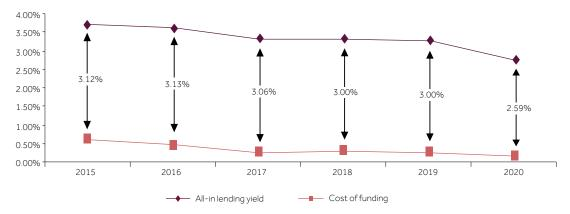
100m 1.9 90m 1.85 80m 1 8 70m 1.75 60m 17 50m 40m 1 65 30m 16 20m 1.55 10m 1.5 2018 2019 2020 2021 PCA Numbers UK Adult population (estimate) PCA/Adult

Figure 2.3 - Personal Current Accounts per Capita

Source: FCA calculations based on ONS and UK-wide firm data

- 2.7 Government and regulators have also played a part in creating a more competitive environment. For example, we and the PRA have streamlined our authorisations process and put in place new measures to make switching quicker and easier. Following its market investigation, the CMA introduced various pro-competitive measures including improved service quality metrics and Open Banking. In SME banking, money has been awarded to help challengers as part of the Capability & Innovation Fund and Incentivised Switching Schemes.
- Big 4 banks' net interest margins (NIMs) have fallen, due to a range of factors. Competition in mortgages has driven down prices on new lending, contributing to reduced all-in lending yields (calculated as the total of lending interest income and lending fee income divided by average lending balances). Yields have also fallen on overdraft lending following changes we made to overdraft pricing, which came into force in April 2020, as well as temporary guidance we issued as part of our pandemic response. As shown in the chart below, funding costs have not fallen by as much, creating a decline in NIM. This decline was pronounced in 2020, but the trend was apparent in prior years.

Figure 2.4 - Decline in NIM

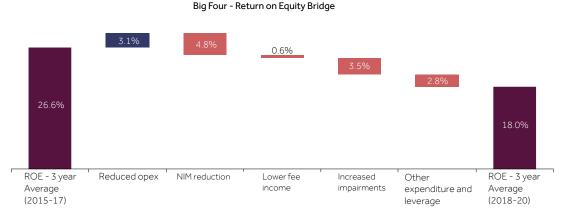


 $Source: FCA \ Analysis. \ Net interest margin has been calculated as the total of lending interest income and lending fee income less interest paid out on deposits, divided by lending assets.$

2.9 Banks were able to partly compensate by reducing funding costs, the interest paid out to deposit holders. However, the low rates of interest on deposits has limited how much banks could further reduce funding costs, while not falling below zero.

- The underlying pre-tax Return on equity (RoE) has also fallen. RoE is a wide measure of profitability that captures factors such as operating costs and impairments. We have used pre-tax returns because our focus is on the returns generated by the businesses' primary operating activities. Our aim is to make fair comparisons between cohorts and analyse changes over time consistently, rather than looking at final return on equity figures. As such, the amounts presented will not be equal to firms' public returns on equity.
- 2.11 In addition to falling NIM, which the chart above shows as the difference between yields and funding costs, increased impairments, leverage and falling fee income have contributed to reduced bank profitability, and have been amplified by the pandemic.

Figure 2.5 - Return on Equity Bridge



Source: FCA Analysis. Return on equity has been calculated using underlying profit before tax divided by our calculation of CET1 capital. CET1 capital has been calculated at 15% of Risk-weighted Assets (RWAs), with adjustments made accordingly to ensure each firm meets the minimum leverage threshold.

- Banks' scope for reducing operating expenditure through branch closures has been affected by steps we have taken. During the pandemic, along with the PSR, we worked closely with industry to address the challenges of ensuring cash access for the people who want to use it. We published a short statement on this work in June 2020 and an Insight article in September 2020. Also in September 2020, we published guidance setting out our expectation that firms should consider the impact of branch and ATM closures on their customers' everyday banking needs and consider the availability and provision of alternatives. We continue to work with the Government as it develops legislation to provide a framework to protect access to cash for those who need it.
- 2.13 Despite the ongoing uncertainty caused by the pandemic, the banks' financial position has improved during 2021. As of HY 2021, most banks have reversed a substantial portion of the impairment provisions recorded in 2020, with actual impairments much lower than predicted. Some factors are dependent on changes in the base rate (see below). However, we still expect intense competition in mortgages and continued pressure on banks to reduce operating expenditure to be features of the market in the future.
- Big 4 banks continue to achieve higher returns on capital than most other banks, but the gap has narrowed. Pre-tax underlying ROE fell from an average of 27% in the 3-year period 2015-2017 to around 18% in the 3-year period 2018-2020. Between these 2 periods, the gap between ROE for Big 4 and scale challengers fell from [10] percentage points] to [6] percentage points.

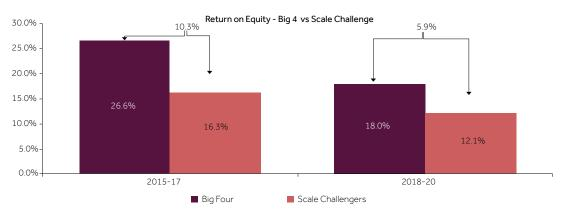


Figure 2.6 - Return on Equity

Source: FCA Analysis, sample includes big 4 banks, 4 scale challengers

- Increasing demand for digital services as well as strategic drives towards online and mobile banking has led traditional banks to seek to cut costs by closing branches and automating services. When comparing the 3-year periods 2015-17 and 2018-20, average cost asset ratios for Big 4 banks fell by 17 bps (10%). Under Government proposals, large banks will have a significant role in ensuring that the necessary infrastructure to give consumers and SMEs access to deposit-making and withdrawal facilities is maintained at a suitable level.
- 2.16 Some trends are dependent on the Bank of England base rate. Mortgage yields tend to be sensitive to changes. We have seen evidence that prices on new fixed rate mortgages rose in H2 2021 in response to expectations of a rate rise. This was confirmed by the Bank of England in December 2021, with the rate rising from 0.1% to 0.25%. So banks with a greater share of mortgages as a proportion of lending balances may see yields rise faster. On the funding side, wholesale funding costs are more likely to rise in response to a base rate rise. Retail funding costs will depend on factors such as the level of consumer engagement in rising savings rates, and competition.
- 2.17 Different cohorts of banks will likely be impacted differently by any changes in the base rate. The Big 4 have a high proportion of mortgage lending and a low proportion of wholesale funding compared to other cohorts. Given the expectations we set out above, returns may stabilise or improve for the Big 4 as a result of rising interest rates.

Low levels of consumer engagement have historically contributed to high barriers to entry and expansion

- 2.18 Low levels of consumer engagement and response to price and quality in PCA and BCA markets have been noted as a feature of the retail banking market in previous studies including our Strategic Review and the CMA's market investigation. Levels of searching and switching on current accounts have been low, despite potential consumer gains on price or quality. Many consumers have seen switching accounts as overly burdensome and having little benefit.
- 2.19 This low customer response has acted as a barrier to expansion because current accounts are a fundamental part of the business model required to operate a bank at scale. Together with instant access savings accounts, typically opened alongside PCAs, banks can gain large volumes of low cost and stable funding necessary to

compete in the mainstream consumer lending markets. This generates a funding benefit, which represents the value of the deposits to the bank and depend on factors such as how much interest the bank pays depositors, how long the depositors are likely to keep their money at the bank, and the margin the bank can earn from lending the deposits out. The funding benefit derived by firms from deposits is examined in more detail in Appendix 2.

2.20 The value of this low cost, stable funding is an important component of the value that Big 4 banks derive from their PCA and BCAs. Our analysis indicates that, on average between 2018-2020, a typical PCA contributes around £104 to a Big 4 bank. Of this, approximately 53% is funding benefit, 24% from overdraft fees and charges and 23% from other fees and charges, including interchange revenues received by the bank on debit card transactions. We acknowledge that as these figures are an average across all PCAs, the value brought in by individual customers might vary. Micro-BCAs have higher balances and incur higher fees and charges. The average contribution made by a typical micro-BCA account is £490. Of this, around 52% comes from funding benefit, 34% from fees and charges and 14% from overdrafts. As well as these direct benefits, banks benefit indirectly from savings accounts, lending products and other services they cross-sell to current account customers.

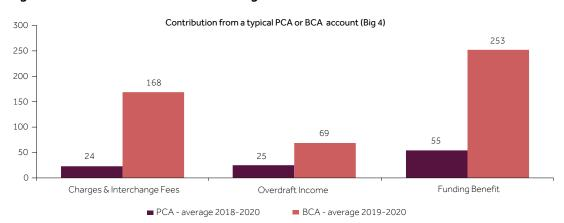


Figure 2.7 – PCA/BCA Contributions (Big 4)

Source: FCA Analysis. Contribution per account is calculated by total charges & interchange fees/overdraft income/funding benefit divided by number of PCA/BCA account.

- 2.21 Switching rates in the PCA market have been low due to weak consumer engagement and building market share has historically been a slow and expensive process. Strategies to grow have involved relatively high interest rates on balances, switching incentives or acquisitions of existing banks. For example, Nationwide and Santander have slowly gained market share of PCAs over a number of years to become sizable competitors. Santander has achieved this through a series of acquisitions and its interest and cashback-bearing 123 Account, Nationwide by offering attractive rates of interest on savings accounts and switching incentives. Like the Big 4, these firms have lost some market share in recent years.
- 2.22 Some mid-tier banks have struggled to reach scale in the PCA market in a cost-effective manner and have suffered from relatively high funding and operating costs. The scale required to operate a cost-effective business model, coupled with low consumer engagement, has meant some banks have found it difficult to grow in the mainstream mortgage and consumer lending markets.

2.23 Despite this, traditional challengers have provided additional choice and value for consumers that have switched to them. Metro, for example, had the highest CMA customer satisfaction score for branch-based service. Given that some consumers value the ability to visit a bank branch, as part of a multi-channel service offering, this diversity in business models is welcome from a competition point of view.

Digital challengers have rapidly gained share in the PCA and **BCA** markets

- 2.24 Over the last 4-5 years, digital challengers have rapidly increased market share in the PCA market. They have attracted customers by offering easy account opening processes and innovative mobile apps which make the experience of banking easier and more convenient for digitally-confident consumers, and to help consumers manage their money. They have won customers through a combination of switches from other banks using the Current Account Switching Service (CASS), customers opening their first PCA and customers opening an additional PCA alongside their main PCA. Collectively, they now have around 8% market share by account numbers.
- 2.25 Digital challengers have a lower proportion of 'main' banking relationships than traditional banks. Ipsos Mori FRS commissioned data for the 6 months to 31 July 2021, involving 48,267 online and offline interviews with current account holders (face-to-face interviews were replaced by telephone in April 2020). According to this data, around 25% of their accounts are thought to be main accounts compared to around 55% for the broader market. This results in lower balances, lower volumes of transactions, and lower overdraft usage. In turn, this leads to lower funding benefits and less scope to generate fee income. In addition, digital challengers do not yet have a fully developed lending business, so are not yet able to earn significant funding benefit from customer deposits, as is the case in more established banks. If recent trends continue, we would expect to see consumers steadily increasing use of their digital bank accounts as they gain familiarity. Both Starling and Monzo have seen increasing average balances per account. In its Q2 2021 trading update, Starling reported average balances of £2,000 per account (up around 100% on the previous year).
- 2.26 Starling has also increased market share (measured by total number of accounts) in the BCA market since launching the product in 2018. It now has around 7% market share in terms of number of accounts. It has done this largely through winning start-up businesses, but also attracted switchers as part of the BCR's Incentivised Switching Scheme. It grew its BCA customer base during the pandemic, as other larger banks closed to new customers. Starling was also able to offer eligible customers access to the Bounce-Back Loan Scheme (BBLS). Monzo launched its BCA product more recently in 2020 and was not part of the BBLs schemes.
- 2.27 If digital challengers are able to develop a viable and sustainable business model in the future, it could help them to potentially attract more customers. Several factors could play into the favour of digital challengers, such as increased consumer comfort with digital channels, lower cost base and increased ability to innovate due to modern IT systems built more recently.

- 2.28 However, there are still several risks to the business models that digital challengers have developed. They have to achieve further economies of scale and have yet to substantially grow in mortgage and consumer lending (although Starling gained share of microbusiness lending through BBLs). Furthermore, as digital challengers scale-up in size and complexity, they must maintain appropriate service standards and provide adequate controls and systems to protect consumers. This is likely to increase their cost base.
- 2.29 Digital challengers don't appeal to everyone and are likely to co-exist alongside other business models for the foreseeable future. The figure below shows that while younger consumers are more likely to switch to digital challengers, these services are relatively less attractive to older consumers and other consumers that value face-to-face services. Moreover, while the number of adults regularly visiting branches has fallen (27% adults reported regularly using a branch in February 2020 down from 40% in 2017), some banks told us that many consumers valued face-to-face service for significant or more complex transactions. An increased focus on digitalisation by firms might mean that these consumers are left behind and have worse outcomes. We will continue to monitor developments in the market and firms' conduct to ensure that there is strong focus on consumer needs, especially those in vulnerable circumstances.

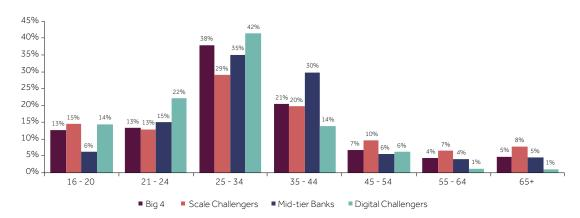


Figure 2.8 - Customer Profiles of Switchers

 $Source: Ipsos\ MORI\ FRS.\ Data\ shown\ is\ for\ the\ twelve\ months\ ended\ 31st\ July\ 2021\ (All\ switching\ account\ in\ last\ 12\ months;\ Big\ 4\ Banking\ Groups\ (n=1,806),\ Mid\ tiers\ (137),\ Scale\ challengers\ (873),\ Digital\ challengers\ (n=308).\ Fieldwork\ is\ a\ mixture\ of\ online\ and\ offline\ interviews,\ with\ the\ offline\ methodology\ changing\ from\ face-to-face\ to\ telephone\ in\ April\ 2020.$

Competition in the mortgage market has intensified and yields have come down

The residential mortgage market has been growing in value since the 2007/2008 financial crisis, partly due to the increased availability of low cost funding, a return of credit risk appetite for mortgages and increasing house price inflation. More recently, the market has seen a boost from government intervention such as the temporary reduction in stamp duty land tax, extension of help to buy and reintroduction of the mortgage guarantee scheme. There has also been pent-up demand post Covid-19 lockdowns, combined with an increase in aggregate household savings and shifts in demand for larger properties which has led to a higher number of home movers.

- The value of gross mortgage advances in H1 2021 reached £172 billion, which was the highest level since H1 2007. However, the number of property transactions completed in the UK above £40,000 has not reached the pre financial crisis peak. As of October 2021 the number of such transactions stood at 1.21m, in comparison to 1.61m precrisis peak in 2007, according to HMRC data.
- 2.32 Recent temporary support measures such as the Coronavirus Job Retention Scheme (CJRS) and the <u>FCA guidance</u> on payment deferrals, as well as a temporary restriction on possessions, helped to stabilise the housing market and protect consumers.
- 2.33 The mortgage market has historically been profitable for larger banks, particularly when measured in terms of return on equity. Regulatory capital requirements have meant that they can hold relatively low amounts of capital against mortgage lending, in comparison to other banks, enabling them to generate relatively high returns on capital. The <u>PRA</u> has introduced policy changes that will come into effect in January 2022 that will reduce some of these differences in risk weight calculation methods.
- 2.34 Some banks have told us that the 2019 Ring-Fencing regulation has resulted in the retail part of the bank gaining additional liquidity. These banks have used this for mortgage lending, especially as demand for consumer credit fell in 2020. We believe that ring-fencing alone does not explain the growth in mortgage market share for the major firms and that additional factors are involved. Among the Big 4 firms, some have achieved increased growth through expanding their brokerage network.
- 2.35 Share of gross residential mortgage advances, measured by value, for the Big 4 banks increased from 46% in 2018 to 53% in 2020. At the same time, scale challengers, midtiers and building societies' market share declined by the same amount.

60% 53% 52% 50% 48% 46% 46% 46% 46% 40% 30% 30% 28% 28% 27% 24% 24% 20% 6% 6% 6% 5% 3% 5% 4% 2% 4% 3%. 3% 2015 2016 2017 2018 up to Q2 ____Big 4 ----Scale Challengers -Building Societies - Mid-tier Banks

Figure 2.9 – Residential Mortgages Gross Advances Market Share

Source: BOE & FCA MLAR (2021 is only up to Q2)

 $Includes\ big\ 4\ banks,\ 4\ scale\ challengers\ \&\ 4\ mid\ -tier\ banks,\ 2\ building\ societies\ \&\ 4\ specialist\ lenders$

There is evidence that consumers have benefited from the intensified competition in residential mortgages through lower prices. Yields have fallen by around 90 basis points (0.9%) between 2015 and 2020, or around 30% on average across the residential mortgage book as a whole. This reflects increased volumes of new advances on lower rates than in the past.

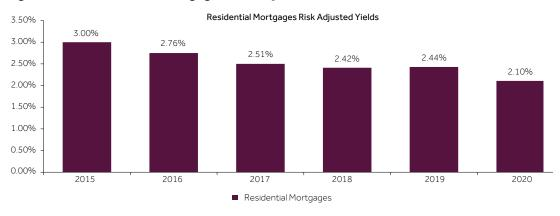


Figure 2.10 - Residential Mortgages Risk Adjusted Yields

Source – FCA Analysis - Risk adjusted yields for residential mortgages (sample includes 4 big 4 banks, 4 scale challengers & 4 mid-tier banks, 2 building societies & 4 specialist lenders)

Risk adjusted yields calculated as gross interest income plus non-interest income minus impairments divided by average lending balances

2.37 Yields have also fallen due to fewer consumers on reversionary rates, which tend to be priced higher than new deals. In 2015, around 22% of mortgages were on standard variable rates (SVR) compared to around 8% in 2020. Yields on SVR mortgages fell by 40 basis points from an average of 3.6% to 3.2% over the same period.

Figure 2.11 - Mortgage Book Composition



Source - FCA Analysis

 $Sample\ includes\ Big\ 4\ banks,\ 4\ Scale\ Challengers,\ 3\ Mid\ - Tier\ Banks,\ 2\ building\ societies,\ 4\ Specialist\ Lenders\ Note:\ Includes\ BTL\ mortgages$

- 2.38 In our view the increased use of mortgage brokers has contributed to increased price competition and lower numbers of consumers on SVRs. Consumers' use of mortgage brokers (excluding internal product transfers) has increased from 63% of new mortgage product sales in 2015 to 73% in 2020. Brokers typically offer a range of mortgages to consumers and receive commission from lenders for successful completions. This is reflected in our 2020 FCA Financial Lives Survey where 81% of consumers, that have used a broker in the last 3 years, agreed when asked if the broker had helped them consider wider options in the marketplace.
- As competition has intensified, many smaller banks and building societies have struggled to compete head-to-head with larger firms. Their higher funding and operating cost-base has meant that they have been unable to match larger firms' prices as these have trended downwards. Some smaller firms have exited altogether;

others have looked to find areas of the market where price competition is less intense, or there are fewer competitor lenders and in which better yields can be achieved. This includes, for example, higher loan-to-value (LTV) or mortgage lending products requiring specialist underwriting such as for the self-employed, self-build or nonstandard construction properties and later-life or family mortgages. Some banks have entered into forward flow agreements to fund specialist lenders in higher yielding mortgages, enabling them to participate in these market segments indirectly.

- 2.40 A key example is found in the Buy to Let (BTL) sector. Major banks have continued to focus on lending to consumer landlords, alongside their growth in prime residential mortgages. Big 4 banks can often do this within their existing underwriting processes. By contrast, scale challengers and specialist lenders gained share by lending to professional landlords, often requiring more manual, specialist underwriting. As a result, Big 4 share of the BTL lending fell from 51% to 40% between 2015 and 2020. Whilst market share in BTL lending for specialist lenders and scale challengers has grown by a corresponding amount.
- 2.41 We believe that this increased focus on non-standard lending on the part of some smaller lenders will increase choice for some consumers who might not have otherwise been able to get a mortgage. As such, we consider that the diversity of business models provided by smaller and more specialised lenders can be beneficial to consumers, provided lenders maintain sound underwriting standards.
- Aligned with our proposals for a new Consumer Duty, we want to see a mortgage 2.42 market that provides good outcomes for all borrowers, to enable choice and competition, fair value products and services and where customers in financial difficulty are treated fairly. Following our 2019 FCA Mortgage Market Study we changed our rules to require advisors to justify their reasoning when they do not recommend the cheapest suitable mortgage to a borrower. We will continue to focus on those areas in the mortgage market where we identify the greatest harm.

Yields on consumer credit have also fallen, particularly on unarranged overdrafts

- 2.43 The pandemic dampened demand for consumer credit as spending fell. Consumer credit balances declined in 2020 with customers repaying a net amount of £16.6bn. In 2020, we enacted key reforms to align unarranged overdraft prices with arranged overdrafts. We also published temporary guidance for lenders that allowed customers, affected by coronavirus, to request payment deferrals for up to three months at a time on credit products.
- 2.44 The combined impact of these reforms, alongside factors such as competition and the fall in the base rate, meant that consumer credit lending yields fell in 2020. Risk adjusted yields fell in Overdrafts from 28.5% to 10.1%, in Credit Cards from 8.9% to 5.9% and in Personal Loans from 5.3% to 3.2%.

35.0%

- 30.0%

25.0%

20.0%

15.0%

10.0%

5.0%

0.0%

2021F

10,000 - 2015 2016 2017 2018 2019 2020

Average Lending Balance - Cards
Average Lending Balance - Coverdrafts
Average Lending Balance - Overdrafts
Risk Adjusted Yield - Cards
Risk Adjusted Yield - Overdrafts

Source - FCA Analysis

40,000

30,000

20.000

Sample includes Big 4 banks, 4 Scale challengers, 4 Mid-Tier banks and (2 Specialist Lenders for personal loans only) Note 2021 are forecasted figures

 $Risk-adjusted \ all-in-yields \ calculated \ as \ gross \ interest \ income \ plus \ non-interest \ income \ minus \ impairments \ divided \ by \ average \ annual \ lending \ balances$

- Risk adjusted yields on overdrafts were high and stable between 2015-2019. They then fell steeply in 2020 as we introduced new regulations to make overdrafts simpler and fairer for consumers. These changes aimed to stop banks and building societies from charging higher prices for unarranged overdrafts than for arranged overdrafts. As shown in the chart below, all-in-yields on unarranged overdrafts have now come in line with those on arranged overdrafts.
- The fall in yields for arranged overdrafts was driven by the <u>temporary support</u> <u>measures</u> we made in April 2020, that allowed customers affected by coronavirus to request for an arranged interest-free overdraft of up to £500, for three months, on their main personal current account. As a result, yields on arranged overdrafts may return to pre-pandemic levels in 2022.

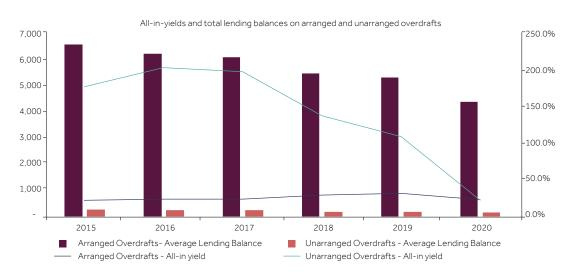


Figure 2.13 - All-in-yields and total annual lending balances in Arranged and Unarranged Overdrafts

Source - FCA Analysis

Sample includes Big 4 banks, 3 Scale challengers, 2 Mid-Tier banks and 2 Digital challengers

 $All-in-yields\ calculated\ as\ gross\ interest\ income\ plus\ non-interest\ income\ minus\ impairments\ divided\ by\ average\ annual\ lending\ balances$

- 2.47 In Credit Cards and Personal Loans, there's some evidence that competition has been driven by scale challengers and mid-tier banks. Yields in Credit Cards and Personal Lending have been falling since 2015, and the Big 4 banks have been losing market share of bank credit card lending and personal loans over time. Across all forms of consumer lending we find that the Big 4 earn higher yields than scale challengers and mid-tier banks, although overdrafts have been affected to a lesser extent.
- Although our analysis has been focused on bank lenders in the consumer credit market, there are a number of non-banks providing competition in the sector. The Buy Now Pay Later (BNPL) market more than trebled in size in 2020 and is especially popular among younger consumers. Some banks have sought to compete with BNPL products by allowing existing cardholders to create fixed instalment plans for individual purchases.

Large banks did proportionately more micro-business lending under the government schemes than most other banks

Before the pandemic, the share of microbusiness lending by the Big 4 banks was declining, as challenger banks, specialist lenders and a range of non-bank and peer-to-peer lenders entered the market. This trend reversed during the pandemic, as large banks advanced large volumes of loans under the government lending programs, such as the Bounce Bank Loan Scheme (BBLS) and the Coronavirus Business Interruption Loan Scheme (CBILS). Even so, micro-business lending represents a relatively small proportion (under 5%) of the large banks' overall lending portfolio. A possible reason for this is the comparatively low yield that large banks achieve on this type of lending: risk adjusted yields in microbusiness overdrafts and unsecured lending were lower than in the personal equivalent. Microbusinesses also cost more to serve – many businesses may prefer to speak to a lender before borrowing, and banks were concerned about the risks of lending to microbusinesses who subsequently fall into arrears.

- 2.50 Banks with larger numbers of micro-BCAs did most lending under these schemes, reflecting that many microbusinesses turned to their BCA provider to access funding. Many banks also closed their doors to new business customers during the pandemic, citing operational overload and a preference to serve their own customers first.
- 2.51 We considered whether the government lending schemes may have benefited larger banks at the expense of smaller lenders and whether they might weaken competition in the SME banking markets in the foreseeable future. This could be the case if the schemes damaged smaller lenders' prospects or enabled larger banks to compete more effectively in the future. At this stage we see little evidence on either point. Specialist lenders did not grow during the pandemic, but expect business to pick up again as the recovery continues. In the longer term, we wouldn't expect the schemes to have materially changed the underlying economics of small business lending or the lending appetite of large banks.
- 2.52 Some smaller banks – notably Starling and Metro – remained open to new business during the pandemic and allowed new customers to open business current accounts and apply for loans under the schemes. The timing of the schemes was particularly opportune for Starling and Metro as they had received sizeable grants from the Capability and Innovation Fund (CIF) in 2019 to invest in SME banking capability. Starling was able to attract a large number of new micro-business customers in 2020 who were seeking to access the BBLS, enabling it to use some of its deposit funding to finance the loans. Metro and TSB also grew, but by less.
- 2.53 There are areas of innovation in microbusiness lending. Challenger banks told us that they have made or are targeting improvements to their lending processes to boost scale, such as automated decision making, and integrating third-party firms to make better lending decisions. The non-bank alternative finance sector also represents potential growth of microbusiness lending in the future - recipients of the CIF outside the banking sector include Iwoca, MarketFinance, and Funding Xchange.
- 2.54 Innovation and new entry in microbusiness banking needs to be tied to the obligations banks have to protect consumers and the economy against harm. Banks serving microbusinesses have obligations to ensure that there is commensurate investment in their systems and controls to protect against consumer harm, as well as wider financial crime and related risks that could threaten the integrity of UK financial services.
- 2.55 Many SMEs may be paying high charges on BCAs due to the perceived difficulty of switching bank account and the complexity of charging structures on these accounts. Our work indicates that while many start-up businesses are benefiting from increased choice and lower prices, established SMEs may not be benefiting to the same extent. This is a complex market and one in which prices can be opaque.

Increased competition and innovation have improved outcomes for many consumers and some small businesses

2.56 On balance, we think increased competition has the potential to offer sizeable benefits to many consumers and microbusinesses, through innovation, increased choice and lower prices. However, we know that there are a significant proportion of consumers and businesses for whom competition may not deliver the same benefits. These include consumers with low balances, heavy branch users, charities, or businesses in

higher risk industries, that are less attractive to firms or have additional costs to serve. Some of these consumers, businesses and charities have struggled to gain access to current accounts or adequate service from their current account provider. We have a role to play in ensuring that banks continue to have a strong focus on consumer outcomes, especially for users in vulnerable circumstances.

- 2.57 Given the rapid growth in digital challengers, we also recognise the importance for these firms to develop their controls framework to manage the risks of harm to consumers. This means that growth by digital challengers has to be sustainable, and that they have adequate controls to meet our regulatory requirements in areas such as fraud, financial crime, money laundering, operational resilience and the fair treatment of consumers in vulnerable circumstances.
- 2.58 The figure below shows that digital challengers have higher satisfaction scores compared to other cohorts and that overall satisfaction has increased across most major banks since 2012. However, we believe that this might mask significant differences across different types of consumers, especially based on their preferred distribution channels.



Figure 2.14 - Consumer Satisfaction

Source: Ipsos MORI FRS. Data shown is for the twelve months ended 31st July 2021, based on 24,840 interviews (All main current account holders giving a response to satisfaction) and compared against twelve months ended data for the periods as indicated. Fieldwork is a mixture of online and offline interviews, with the offline methodology changing from face-to-face to telephone in April 2020.

- 2.59 Some consumers may be indifferent or averse to digital banking and may prefer the more traditional channels of telephone and branch. According to our Financial Lives Survey, the satisfaction of these consumers has seen a statistically significant decline in satisfaction between 2017 and February 2020, falling from 86% to 78%. This might have been exacerbated due to the pandemic, where some branches were temporarily closed or had reduced opening hours. A challenge for the industry is to continue to meet the needs of those customers who wish to continue to access in-person customer service via branches or call centres, some of whom may have characteristics of vulnerability. As part of our ongoing work on access to cash, we are consulting with industry and Government for future standards and are supervising firms against our existing Guidance on branch closures.
- 2.60 Digital innovation in PCA banking led by digital challengers has been adopted by larger banks and this has improved service quality for some consumers. Mobile banking app functionality pioneered by digital challengers has been widely adopted by traditional firms, bringing widespread consumer benefits. While digital challengers have higher service quality ratings than traditional banks, service quality metrics for

mobile banking have increased for larger banks over time. For many consumers, this is likely to have increased convenience through saved time not having to visit branches or phone their bank and an ability to make payments more easily. It is likely to have also improved their ability to manage their finances through the use of spending pots and budgeting tools, instant payment notifications and similar.



Figure 2.15 - Mobile Banking Satisfaction

Source: Ipsos MORI FRS. Data shown is for the twelve months ended 31st July 2021, based on 13,540 interviews (All main current account holders using mobile banking to manage account) and compared against twelve months ended data for the periods as indicated. Fieldwork is a mixture of online and offline interviews, with the offline methodology changing from face-to-face to telephone in April 2020.

- From a pricing point of view, it is difficult to identify any material impact from competition on the revenues that large banks obtain from PCAs, which might indicate downwards pressure on prices. Some banks mentioned a threat of disintermediation (unbundling of services) from competing payment services providers, for example in international payments. However, fees and charges on a per account basis have remained stable over the recent past.
- 2.62 Innovations in mobile banking have been slower to reach business consumers. Digital challengers launched BCA products later than PCA products and incumbent banks have only recently started to adopt mobile banking products and integrate Open Finance technology. The pandemic has likely accelerated this as more SMEs have sought to bank remotely. Microbusinesses who have opened accounts with the digital challengers are likely to have benefited from lower prices (as these accounts typically don't carry an upfront monthly fee), and the convenience and time savings of being able to conduct more transactions on the app. Some microbusinesses will have benefited from being more easily able to integrate banking data with accountancy packages using Open Banking. We see some evidence of non-digital banks developing similar propositions in response. Service quality metrics in microbusiness banking are materially higher for digital challengers than for traditional banks, and unlike in personal banking the metrics for traditional banks have not risen.

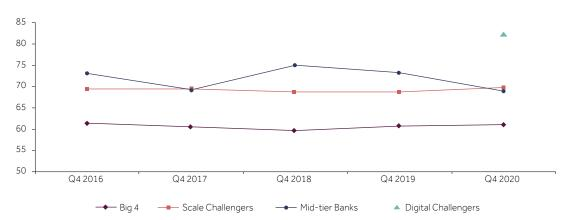


Figure 2.16 – Satisfaction levels BCAs. Data weighted by region and turnover to be representative of businesses in G.B.

- 2.63 Not all small businesses have benefited from increased digitalisation. Those, for example, who are heavy users of cash may have lower satisfaction levels due to an inability to use branches as their preferred service as a result of branch closures. We have also found that larger banks are reducing their relationship management services; data from Savanta MarketVue Business Banking suggests a smaller proportion of microbusinesses now benefit from a named relationship manager than did 5 years ago. However, we recognise that the pandemic caused substantial operational challenges and additional effort for banks in keeping their services running, therefore a decline in satisfaction throughout the pandemic may be a reflection of this challenge.
- 2.64 Unlike in personal banking, microbusinesses are often charged for their current accounts, through a combination of monthly fees and various types of transaction charges. Small business customers of digital challengers have benefited from lower prices, and there is competition on the length of introductory free banking offers, some as much as 30 months. However, innovations have not addressed the difficulty of switching for established businesses. Our analysis suggests that there continue to be material gains from switching for many small businesses.
- Innovation in microbusiness banking has started to have an impact in business lending markets, with fintechs addressing lending needs which have previously not been well served by traditional banks. Fintech innovation has driven new forms of lending such as invoice finance and revenue-based finance. Major banks are partnering with fintechs in this area, and accounting platforms are also making these products more available to small businesses.
- 2.66 Innovations in payments have driven further benefits for consumers and small businesses. Over the past few years, the Payments Service Directive 2 (PSD2) has led to the entry of a large number of new payments firms offering a diverse range of different services. These include e-money wallets, crypto-currency offerings, foreign exchange services and money remitters, Payment Initiation Service Providers/ Account Information Service Providers, BNPL providers and others. Many of these innovations are positive for consumers, providing increased choice and lower prices, such as in foreign exchange. In addition, some firms which started off as payment providers have become or applied to become deposit-taking institutions.
- 2.67 In mortgage markets, our analysis suggests that competition has contributed to lower prices for consumers and increased product availability, so that some customers have been able to get mortgages who might not otherwise have been able to. Banks told

us that a further impact of increased competition has been innovation in the broker channel. Banks have developed software for brokers to help them identify appropriate mortgages for customers more easily and quickly, which is likely to have improved the service that brokers can offer for consumers. Further, banks told us that they had developed improved credit-decisioning functionality to enable them to compete effectively in the broker channel.

Implications for our work

- 2.68 Our work on retail banking business models directly supports the development of our strategy across a range of priorities and gives us a data-led evidence-base upon which to carry out further investigations. This section highlights the organisational-wide priorities where our strategic review can inform further work.
- 2.69 There remains significant room for further interventions to increase competition and innovation in retail banking. Some of this involves the easier sharing of consumer data in a secure and convenient environment, via Open Banking or Open Finance.
 - Open Banking fits squarely with our objectives of promoting effective competition in consumers' interests. It has gradually gained traction and momentum since its introduction in 2016 with close to 4 million active users in 2021. We will continue to work closely with the industry to make Open Banking work well for users. In particular, we will engage with banks and third-party providers to make sure that consumers can conveniently manage and provide consent to sharing of their data. Alongside this, it is crucial that the interface is robust and secure and consumer data is protected.
 - Open Finance could build on Open Banking by allowing the same kind of access to data from a wider range of products, given explicit consent from end users. It involves extending open banking-like data sharing and third-party access to a wider range of financial sectors and products. This will deliver benefits through personalised products and advice, price comparison, facilitating switching among service providers, spurring innovation and empowering consumers to make more informed decisions. We are continuing to work with Government and industry to develop the roadmap to Open Finance, including the proposal for Smart Data Legislation, and published our Feedback Statement in March 2021.
- 2.70 Innovation comes with risk. New products and new firms can fail. However, even failed entry can lead to improved outcomes across the market if incumbent firms respond to it. Firm exit can create concerns about consumer protection, and it will remain important for us to ensure that any exit is orderly. As a regulator, we need to understand new ideas and stay close to innovative firms, to ensure an appropriate balance between support for innovative firms and adequate consumer protections.
 - We set up Innovate in recognition of the fact that new entrants required additional regulatory support, both into the retail banking sector and elsewhere in financial services. Through Innovate we have supported over 500 highly innovative firms across the whole spectrum of financial services. We recognise that, once authorised, new firms continue to need higher levels of our support, and often, greater oversight. That is why we have set up the Early Oversight project for newly authorised firms as they develop and grow used to their regulated status.

- As part of the Payments Landscape Review, the Government is considering changes to the payments regulatory and legislative framework, for example to increase consumer protections. The sector is developing rapidly, and an increasing number of firms are entering the market. Consumers don't always understand the different levels of protection that apply to them. We will continue to proactively supervise firms in the payments and e-money sector and act swiftly where firms fail to meet safeguarding and other regulatory requirements.
- Buy Now Pay Later (BNPL) is an example of innovation in consumer credit that has developed rapidly in recent years, providing competition to traditional credit card providers. However, the regulatory framework has not yet adapted to it. We have said that there is a strong and pressing case to bring BNPL into regulation and are working with the Government to achieve this.
- Big Tech firms are increasingly collaborating with financial institutions and fintechs to provide a wide array of new and enhanced financial services, and in the future we can expect more, and larger scale, entry, particularly in payments. Big Tech firms can use their strong data and technology advantages to increase functionality and quality of the products, potentially delivering benefits to consumers. However, Big Tech entry may also pose competition and regulatory risks that stem from their size and access to data. This could result in a wide range of regulatory challenges, many of them unfamiliar and not envisaged by our current rules.
- 2.71 There continues to be a need for us to ensure fair treatment for consumers, including those consumers in vulnerable circumstances, who may not be well-placed to benefit from competition.
 - We are consulting on a Consumer Duty that would set a higher level of consumer protection in retail financial markets where firms are competing vigorously in the interests of consumers. We see a range of good practices by firms in retail sectors. However, we also see that firms are not consistently and sufficiently prioritising good consumer outcomes. We have found cases where firms have not acted in good faith, supported their customers or acted to prevent foreseeable harm. We also know that, even without deliberate exploitation, consumers' ability to make good decisions can be impaired by various factors, including asymmetries of information, lack of understanding or cognitive and behavioural biases. These factors can be intensified where consumers display characteristics of vulnerability. This causes consumer harm and erodes consumer trust in the financial services industry. The lack of engagement we observe in retail banking could be a symptom of this.
 - Protecting consumers in vulnerable circumstances is a key focus for us and more important than ever due to the pandemic's impact. Our recent Guidance highlights the actions firms should take to understand the needs of these customers to make sure they treat them fairly.
 - As part of our ongoing supervisory work, we are monitoring how banks are implementing new charging structures and business models. New charging structures could be positive for competition if they are transparent and fair. However, changes could also lead to charges falling disproportionately on lowincome consumers or those in vulnerable circumstances, or to firms offering reduced services to these consumers. We will continue to supervise firms to ensure that any such changes result in continued fair treatment of consumers.
 - We supervise the activity of the largest retail banks with the greatest potential impact on consumers and markets through dedicated teams which proactively assess the potential harm that the firm may cause and agree a strategy to reduce or prevent it. This includes proactive assessment of these firms' business models

- and strategies and the drivers of harm which may be inherent in them, and considering the extent to which the culture, leadership, governance and oversight arrangements within the firm are adequate to mitigate those risks.
- We supervise smaller retail banks as a portfolio of firms. Here, we analyse a wide range of data to identify outliers and firms of interest, and common issues and themes affecting firms, engaging with firms individually or through multi-firm project work as appropriate.
- For all banks, we examine a wide range of intelligence including complaints from customers and their representatives, notifications from firms themselves and whistle-blower evidence to identify and investigate issues of concern. Where we determine that there is a problem, we intervene robustly to remedy it using the full range of our powers as appropriate and proportionate.
- Issuing portfolio strategy letters continues to be a key way we set out our expectations for action by firms to reduce harms we have identified in the sector. Portfolios are different groups of firms based on their business models. Our website has the most recent portfolio letters we have sent to retail banks and to payments and e-money firms.
- 2.72 The FCA's Business Plan sets out our current consumer priorities, all of which touch on the retail banking sector. These are: enabling effective consumer investment decisions; ensuring consumer credit markets work well; making payments safe and accessible; and delivering fair value in a digital age.
- 2.73 To support these priorities we are engaging in a number of workstreams. Of particular relevance to retail banks are:
 - our focus on how firms support borrowers in financial difficulty, particularly due to the uncertain economic environment
 - work to ensure consumers and smaller businesses have access to a variety of payments services, including cash
 - work to assess the impacts of digitalisation on competition, in collaboration with the Government, the Digital Markets Unit and other members of the Digital Regulation Cooperation Forum
 - the introduction of a new Consumer Duty requiring firms and the individuals within them to act to deliver good outcomes for retail customers
 - working with our partners to help drive down the incidence and impact of fraud, including Authorised Push Payment fraud
 - working alongside the Bank of England and the PRA to assess firms' progress in implementing new operational resilience requirements set out in our Policy Statement of March 2021
 - a focus on firms' progress in improving diversity of representation at all levels, fostering inclusive cultures and delivering products and services which reflect the diverse needs of customers
 - work to adapt our regulatory framework to enable a market-based transition to a low carbon economy.
- 2.74 Many of the areas we have considered underline the importance of our analysis being led by accurate data. We will continue to work with banks to develop our strategy, ensuring we collect the right data to carry out our work to protect consumers. For example, greater knowledge of BCA prices would increase our understanding of where harm may be happening in this market and help us take prompt action if needed.

Your views are important

- 2.75 We look forward to receiving submissions in response to this report. We will be engaging directly with a wide range of firms and consumer organisations to discuss some of the points raised but are also keen to hear from other stakeholders.
- 2.76 $Please send written submissions to Strategic Review of Retail Banking @fca.org.uk \ by the submission of the submissio$ 31 March 2022. If you would like to discuss alternative ways to provide input, please contact us using the same email address.

3 Abbreviations used in this paper

Abbreviation	Description
ATM	Automated Teller Machine
BBLS	Bounce-Back Loan Scheme
ВСА	Business Current Account
BCR	Banking Competition Remedies Limited
BNPL	Buy Now Pay Later
вое	Bank of England
BTL	Buy to Let
CASS	Current Account Switching Service
CBILS	Coronavirus Business Interruption Loan Scheme
CIF	Capability and Innovation Fund
CJRS	Coronavirus Job Retention Scheme
СМА	Competition and Markets Authority
FLS	Financial Lives Survey
НҮ	Half-year
HMRC	Her Majesty's Revenue and Customs
ISS	Incentivised Switching Scheme
LBG	Lloyds Banking Group
LTV	Loan-To-Value
MLAR	Mortgage Lending and Administration Return
NIM	Net Interest Margin
PCA	Personal Current Account
PRA	Prudential Regulation Authority

Abbreviation	Description
PSR	Payment Systems Regulator
RoE	Return on Equity
RWA	Risk-weighted asset
SMEs	Small and Medium-sized Enterprises
SVR	Standard Variable Rates

All our publications are available to download from www.fca.org.uk. If you would like to receive this paper in an alternative format, please call 020 7066 7948 or email: publications_graphics@fca.org.uk or write to: Editorial and Digital team, Financial Conduct Authority, 12 Endeavour Square, London, E20 1JN





© Financial Conduct Authority 2022 12 Endeavour Square London E20 1JN Telephone: +44 (0)20 7066 1000

Website: www.fca.org.uk All rights reserved